

#### SUPPLIER WEBINAR

## Topco Associates

**GDSN** Data Syndication Webinar





#### **TEAM INTRODUCTIONS**



## Sricharan 'Sri' Devineni

Topco – Director, Enterprise Data Governance

Melissa Hluchy

Topco - Master Data Operations Manager



Nathan Baker





## **Raychel Parker-Dahl**

Topco – Data Management Lead



**Anthony Brusic** Topco – Data Governance Analyst



#### 1WorldSync – Program Manager, Community Enablement

\*© 2023 1WorldSync Inc. All rights reserved. 2 Topco Associates has 47 member-owners that collectively represent nearly \$200 billion in retail sales and thousands of stores.

**ODCO** 

Nationwide Presence •

About

- Customer (Member) experience and satisfaction is • of premium importance
- Topco is always seeking new and innovative • avenues to streamline efficiencies:
  - Improve accuracy of product content
  - Expand our item coverage







**Wholesalers** 

### **TOPCO Members Represent**









## **Topco GDSN Data Syndication**

- Receiving current, complete and accurate product information from our suppliers enables Topco to drive increased competitive advantages for both our suppliers and members
- This addresses the unique supply chain challenges associated with providing accurate, up-to-date product information
- Real time data maintenance over dependency on email communications

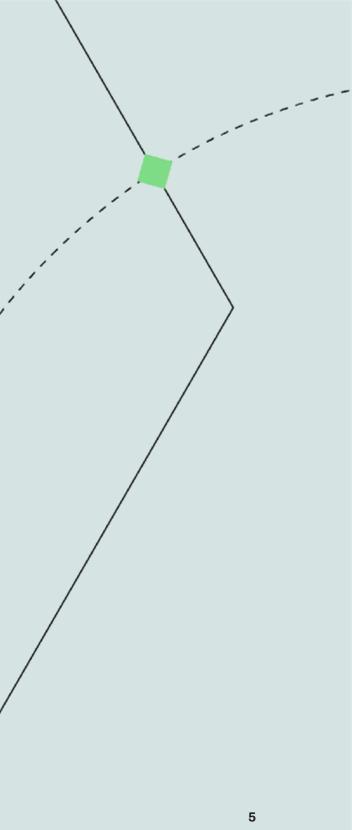




4

## **Topco GDSN Data Syndication**



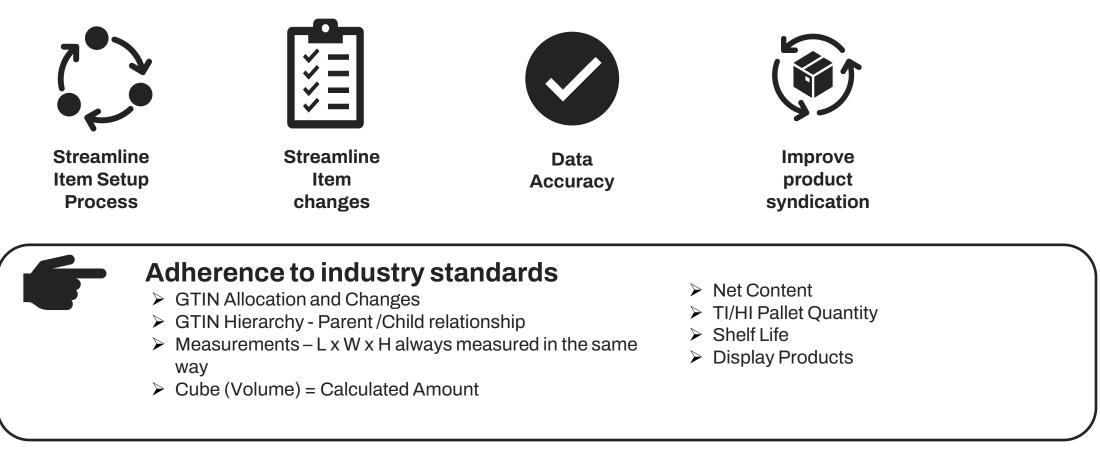


## Data Sync Initiative Overview

#### Why is Topco asking for content via GDSN?

Primary Objective – Current, Clean , Complete, and Correct product information

#### Why Is GDSN content important to Topco?



Note – While Topco is on 1Worldsync, we can accept a publication from any GDSN Data Pool Provider



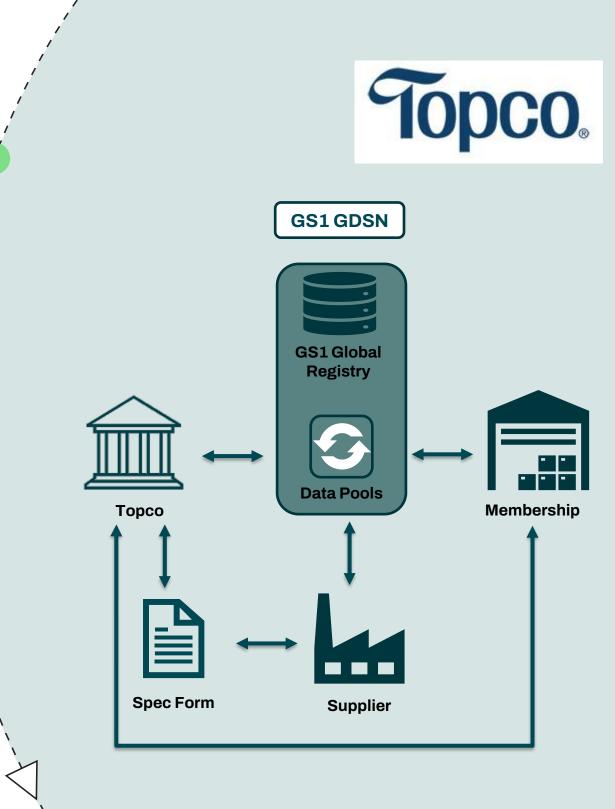




## Data Sync Process Overview

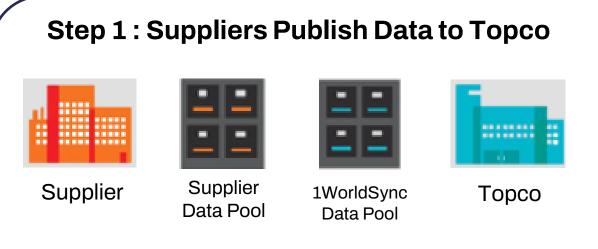
Supplier provides their data early in the creation process and final publication to Topco

- 1. Filling out supplier spec form that was sent by Topco via e-mail.
- 2. Syndicating data through the GDSN network helps Topco achieve better data accuracy and consistency across the supply chain.
  - The published data should be the final state of the product.
  - Any changes after the initial publication must be sent out as synchronized product Modification.

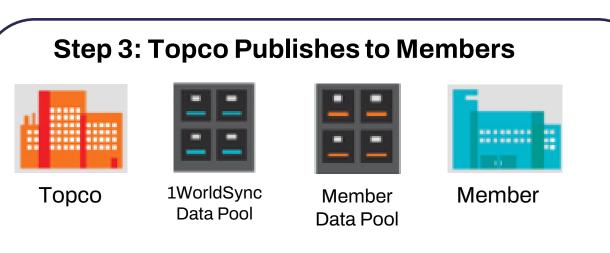




## Data Sync Process Overview



Data Record received by Topco is tied to the Suppliers GLN



Data record enriched by Topco and published to the Member is tied to Topco's GLN

## **Step 2: Topco Receive, Enrich and Publish Data**

### Received

- Data is extracted from 1WorldSync ٠
- Topco Business rules are run against data received
- Comparison report between publication and Topco ERP system ٠
- Enterprise Data Governance will complete any identified updates

### Enriched

Topco enriches data with additional attributes (Nutritional, NBE, Digital ٠ Assets, Marketing Claims)

### **Publish**

- Data is loaded into 1WorldSync Item Management under Topco GLN, ٠ making Topco the Information Provider
- Validation rules run in 1WorldSync





## Overview of Topco Attribute Requirements/Playlist

Mandatory	<ul> <li>Information Provider GLN</li> <li>Information Provider Name</li> <li>Brand</li> <li>Item ID</li> <li>Product Type</li> <li>Brand Owner Name</li> <li>Brand Owner GLN</li> <li>Short Description / POS Desc. 1</li> <li>Product Description</li> <li>Base Unit Indicator</li> </ul>	<ul> <li>Ordering Unit Indicator</li> <li>Consumer Unit Indicator</li> <li>Dispatch Unit Indicator</li> <li>Target Market</li> <li>Functional Name</li> <li>Global Classification</li> <li>Gross Weight</li> <li>Quantity of Next Level Item(s)</li> <li>Variable Weight Trade Item</li> <li>Net Weight</li> </ul>	<ul> <li>Height</li> <li>Width</li> <li>Depth</li> <li>Effective</li> <li>Produce</li> <li>Topco</li> <li>Data C</li> <li>Start A</li> <li>Is Trade</li> </ul>
Conditional	<ul> <li>Alternate Item Identification Agency</li> <li>Alternate Item Identification ID</li> <li>Country Of Origin</li> <li>GS1 Trade Item ID Key Code</li> <li>GS1 Trade Item ID Key Value</li> <li>Volume</li> <li>Number of Complete Layers Contained in Item/GTIN Pallet Hi</li> <li>Number of Items in a Complete Layer/GTIN Pallet Ti</li> <li>Topco Packaging Type Code</li> <li>Min Order Quantity</li> <li>Is Trade item Seasonal?</li> </ul>	<ul> <li>Number of Trade Items Per Pallet Layer/Non GTIN Pallet Ti</li> <li>Number of Complete Layers Contained in Item/Non GTIN Pallet Hi</li> <li>Number of Items/Pallet</li> <li>Logistical Unit Depth</li> <li>Logistical Unit Gross Weight</li> <li>Logistical Unit Height</li> <li>Logistical Unit Width</li> <li>Min Product Lifespan from Arrival (Days)</li> <li>Min Product Lifespan from Production (Days)</li> </ul>	<ul> <li>Net Co</li> <li>Minimu</li> <li>Maximu</li> <li>Tempe</li> <li>Cancel</li> <li>Discon</li> <li>Displation</li> <li>Dimen</li> <li>Dimen</li> <li>Dimen</li> <li>Displation</li> <li>Child It</li> <li>Link Question</li> </ul>





#### nt

ctive Date luct Marked Recyclable to Packaging Type Code Carrier Type Code Availability Date ade Item A Display Unit?

Content **mum Temperature mum Temperature** berature Qualifier Code celed Date ontinued Date **lay Type Code ension Depth ension Width ension Height lay Dimension Type Code l Item Quantity** 

## Overview of Attribute Requirements/Playlist (Topco Specific Fields)

Topco Required Attributes	Mandatory/ Recommended/ Conditional	1WS GUI Attribute Name	
Retail Container Type	Required	Topco Packaging Type Code	Topco s type of the trad
National Brand Equivalent Name	Optional	Topco National Brand Equivalent Name	Topco s brand n product product
National Brand Equivalent Description	Optional	Topco National Brand Equivalent Description	Topco s underst descript name.
National Brand Equivalent Name	Optional	Topco National Brand Equivalent GTIN-12	Topco s GTIN-12 national label pre
National Brand Equivalent Size	Optional	Topco National Brand Equivalent Net Content	Topco s net cont product product
National Brand Equivalent Size UOM	Optional	Topco National Brand Equivalent Net Content	Topco s net cont product product





#### **1WS GUI Help Text**

specific value to denote the f package used as a container of de item.

o specific attribute to denote the name of an equivalent national ct for this Topco private label ct.

specific attribute to denote an standable and useable ption of a trade item using brand

o specific attribute to denote the 12 (UPC) of an equivalent al product for this Topco private product.

specific attribute to denote the ntent of an equivalent national ct for this Topco private label ct.

o specific attribute to denote the ontent of an equivalent national ct for this Topco private label ct.

## Topco Attribute Requirements/Playlist Changes







## **Topco Item Management Playlist**

## **Display Products**

#### **GDSN Related Attributes**

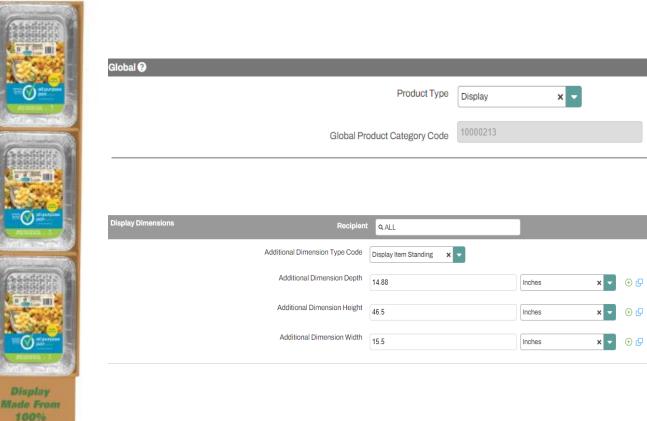
• Product Type Code: Display

A display or shipper is a special case item that includes both consumer units and packaging materials to be assembled and used to display the product for sale.

- **Display Dimension Type Code** •
  - Assembled Dimensions Floor stand displays

ecycled Paper

- Display Assembled Depth .
- Display Assembled Width .
- Display Assembled Height .







Inches	× -	🕀 🗗
Inches	× -	🕀 🗗
Inches	× -	🕀 🗗

## **Topco Item Management Playlist: Displays**

.0

**RETAIL READY PACKAGING(RRP):** Packaging delivered to a retailer in a self-contained unit, immediately ready to display without the need for unpacking or assembling

Two main types of RRP

- 1. Shelf Ready Packaging
- 2. Display Ready Packaging

SHELF READY PACKAGING(SRP): Secondary packaging where the product is delivered in a ready-to-sell merchandised unit that can be placed directly on a shelf

## [Shelf Ready Tray/Case] SRP

open stock item that comes in either a displayable shipping case, or an inner tray that is pre-packed to place on shelf









## **Topco Item Management Playlist: Displays**

#### DISPLAY READY PACKGING(DRP): Secondary packaging where the product is delivered in ready-to-sell merchandising format

[Floor Stand Display with Header Card] DRP-FD merchandising vehicle where product is included in one shipping case that is ready to place on store floor (a.k.a. "shipper")



[End Cap Display] DRP-EDCP

merchandising display on a shelving

unit at the end of an aisle

[Powerwing/Sidekick] DRP-PS hanging display designed to attach to a wire rack or end cap; can also be a floorstand if a base is added



[Side Rack Display] DRP-SDRK free standing display unit



[Counter Display Unit] DRP-CDU display used for merchandising on counter tops.



[Pretty Darn Quick] DRP-PDQ prepacked display tray that is placed directly on shelf for immediate shopability



[Full Pallet Display] DRP-FPD displayable product on a 48"x 40" pallet



[Half Pallet Display] DRP-HPD displayable product on a half pallet, typical footprint sizes are 20"x48" or 24"x 40"



[Quarter Pallet Display] DRP-OPD

pre-packed display on a quarter pallet, typical size is 20"x 24", designed to ship four on a master pallet (48"x 40")



[Dump Bin] DRP-DB display used to merchandise small or loose inventory anywhere in store















[Clip Strip] DRP-CS

typically a plastic die-cut strip used to display product in a vertical format, this unit fastens to a shelf or wall



## **Common Challenges**

**Accurate Dimensions** 

#### Ti – Number of Cases on Layer = 6 Height voven wheat crackers ORIGINAL 249 10100 NET WT 9 OZ (255g) Width Dept





#### **Multi Level Hierarchies**



#### Hierarchy

Total Consumer units

- Count of Trays within the ٠ Display
- Count of Consumer ٠ Units within the Tray





#### Gross Weight – Trade & Retail unit





## WHAT'S NEXT?

#### Topco will begin providing CIC(Catalogue Item Confirmation) messages – Q4 2024

Possible CIC responses include the following: **REVIEW: GTIN requires correction** RECEIVED: GTIN has passed initial validations and is pending final synchronization SYNCHRONIZED: GTIN has passed final review, is aligned and integrated **REJECT: GTIN no longer needed** After publishing, check for acceptance status by reviewing your CIC responses

Quarterly Webinars will be scheduled to continue to provide support and enhance the data syndication experience

## Quarterly audits on product content














# Item Management (IM) & Solutions Demonstration



Neal O'Bryan 1WorldSync – Pre-Sales Engineer

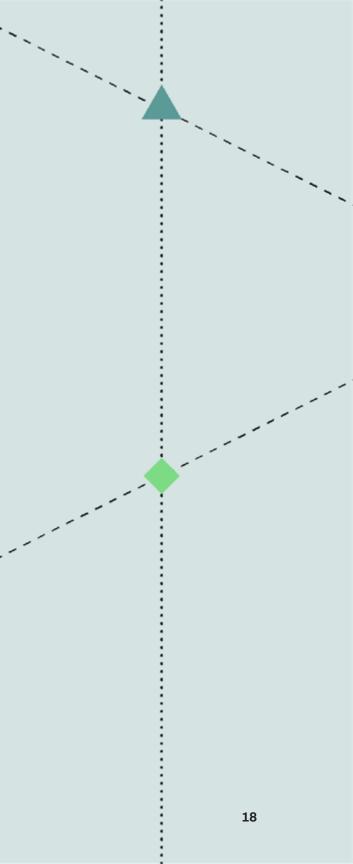




## Next Steps for Suppliers

# Publish product content to Topco via the GDSN





## How Do We Participate?



- Fill out the Topco Trading Partner Form at: https://1worldsync.com/trading-partners/topco/ 1.
- Review the Topco Data Sync Initiative Quick Start Guide 2.
- **Review Topco Implement Guide** 3.
- **Review Topco Attributes Requirements** 4.
- Send all publications to the **Topco GLN: 003680000001** 5.

If you are not currently participating in the GDSN and need to get started, contact your preferred GDSN data pool provider for assistance or reach out to 1WorldSync at:

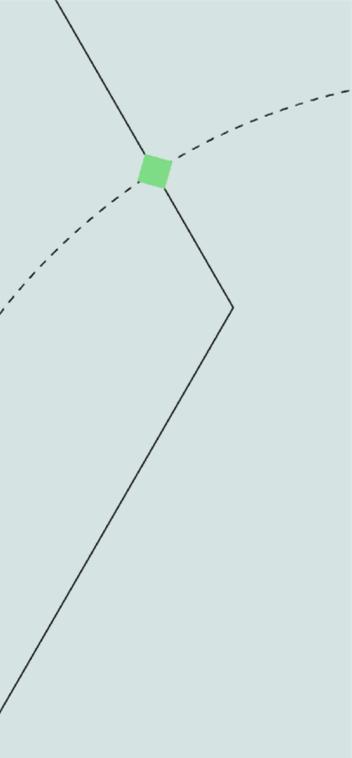
- businessdevelopment@1worldsync.com
- call +1866.280.4013



19

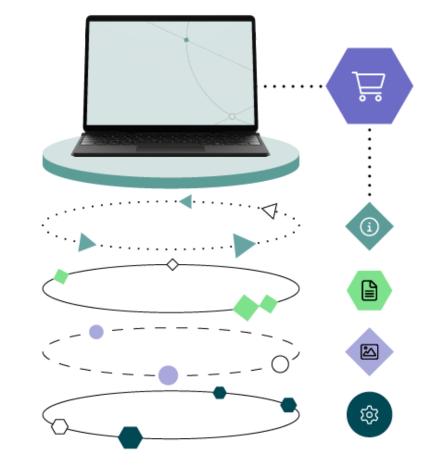
## Resources

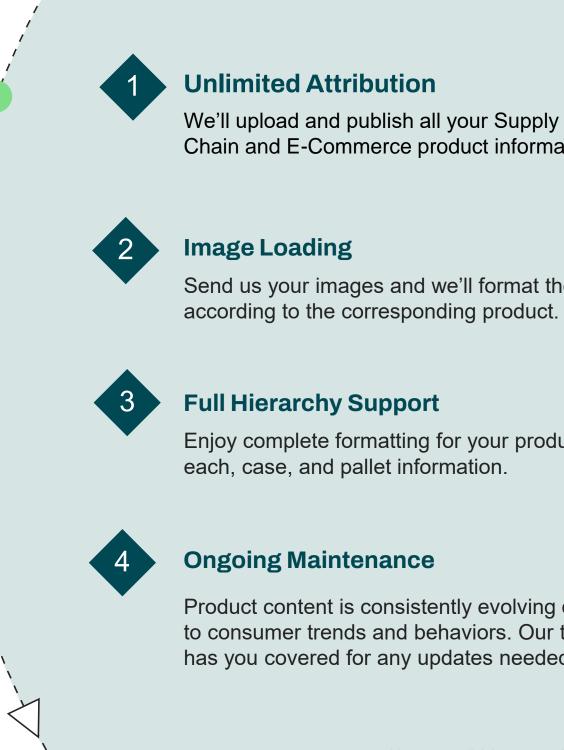




## Data Loading & Maintenance

1WorldSync's team of data experts save you time and money as they quickly format, load, and publish your product content and data.







Chain and E-Commerce product information.

Send us your images and we'll format them

Enjoy complete formatting for your products'

Product content is consistently evolving due to consumer trends and behaviors. Our team has you covered for any updates needed.

## **Contact Resources**

## Topco Team

masterdata@topco.com

## 1WorldSync

+1 866-280-4013 Within the U.S. (Follow the prompts)

technicalsupport@1worldsync.com (Technical Support)

businessdevelopment@1worldsync.com (General Inquiries)

## **Topco Trading Partner Data Sync Resource Page**

https://1worldsync.com/trading-partners/topco/



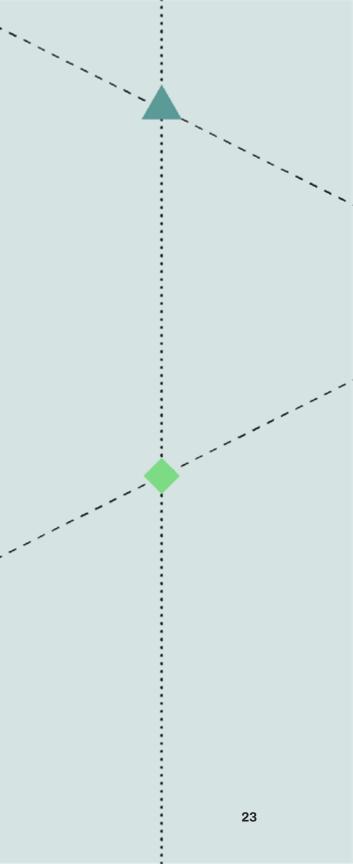




22

## Q&A







## Thank You

